



Solution Overview

Applications

Different scenarios may have different

requirements for vehicle management or entrance and exit management. HikCentral Professional provides dedicated solutions for

Here we introduce two solutions according to the requirements in relevant scenarios and

WAN

Clients

customers according to their project

requirements.

software license level.



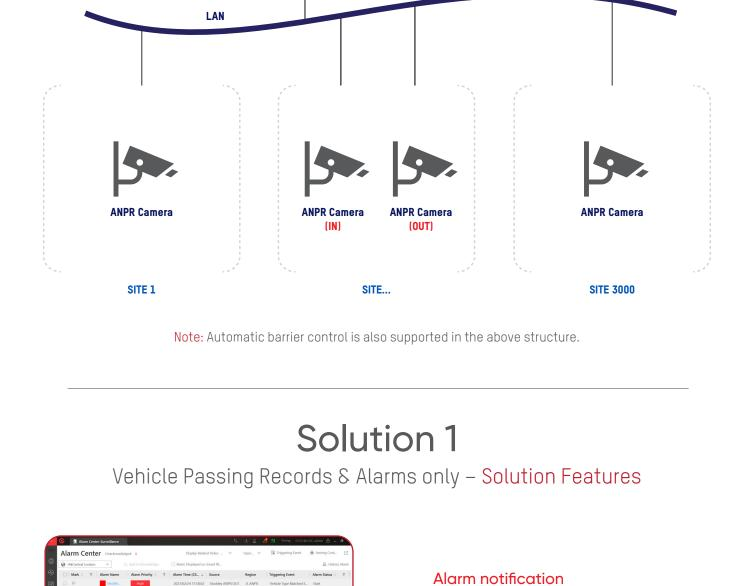
Solution 1 Vehicle Passing Records & Alarms only - Typical Deployment **COMMAND CENTRE**

HikCentral

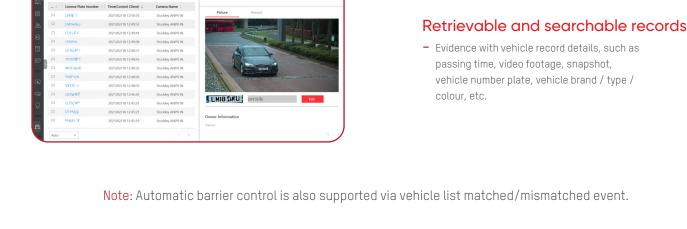
Professional Client

HikCentral

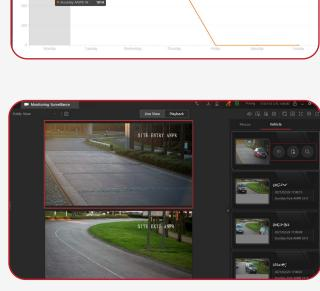
Professional Server



- Real-time alarm notification to operator when some certain vehicles or vehicle types are detected, including by Email, Mobile Phone and Client pop-up window notification.



Analysis report - Showing number of passing vehicles in a trend report, available on Web Client/Control Client/Mobile Client HD, exported manually,



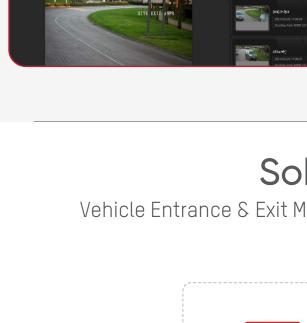
- Dedicated list menu for real-time vehicle records and able to quickly flag up for further investigation, directly add to existing vehicle

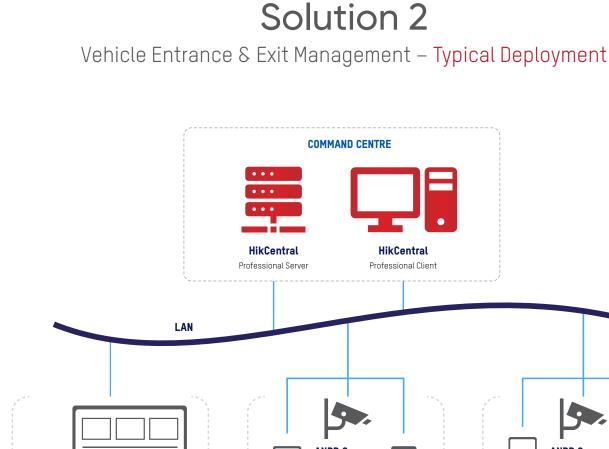
list, or search for more information.

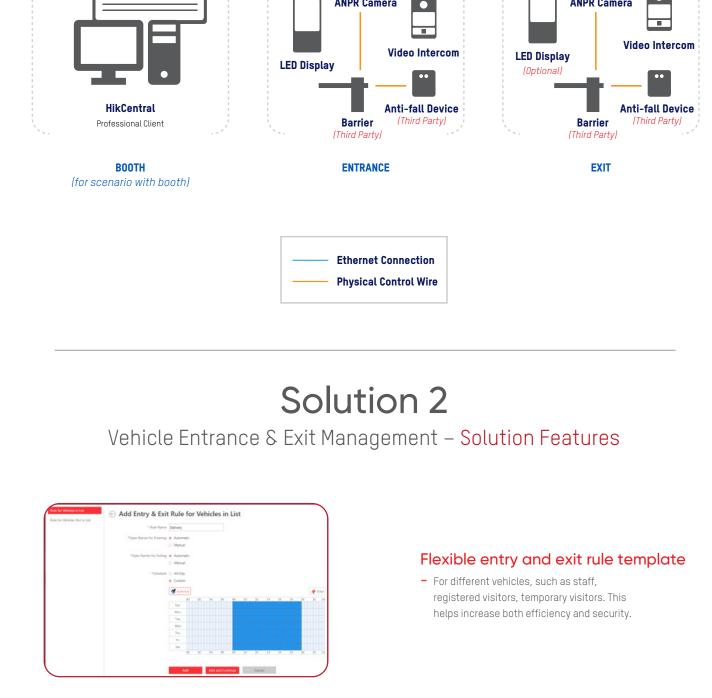
vehicle records

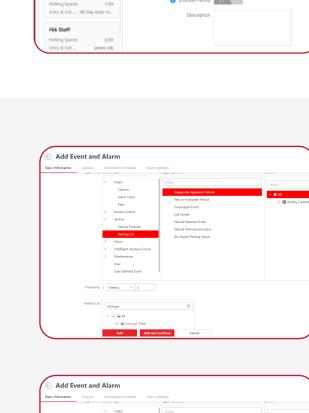
Live view of camera image with

or via a scheduled email that can be set up. Original data can also be accessed by 3rd party reporting tool, e.g. PowerBI.

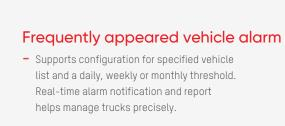








⊕ Hik



- Parking in forbidden period, car park full, etc.

Parking overstay event

parking duration.

- Can detect any vehicle that has parked for longer than it's allowed even if it hasn't exited yet. It also supports real-time alarm notification and a scheduled summary report via email. Vehicle can also be searched by

Multiple vehicle search filters - Allow record searching by plate number, type/colour/brand, etc., available on Web

- Able to find vehicles that haven't appeared for certain days or about to expire in certain

Client and Control Client.

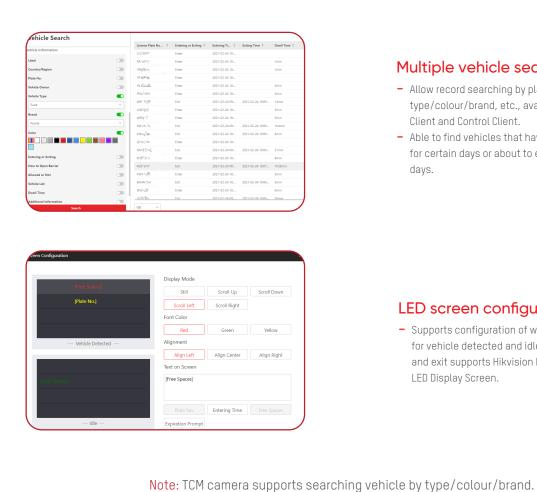
days.

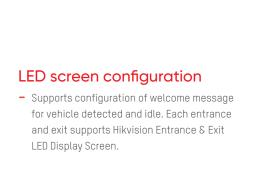
Parking space control by vehicle list

- Only allows a certain number of vehicles from each list, helping make full, flexible use of the car park. It's applicable for a scenario where a person has multiple cars and only one of them

is allowed at a time.

More alarm types





Remote barrier control

will be used temporarily for a visitor.

- For car park and each vehicle list.

One click to flag vehicle

Manual correction available

- You are able to select which company's parking space

- For temporary visitor or scenario with no entrance booth.

Display vacant/total parking space

One click to add temporary vehicle

- if license plate number automatically detected is wrong.

Video intercom call available on

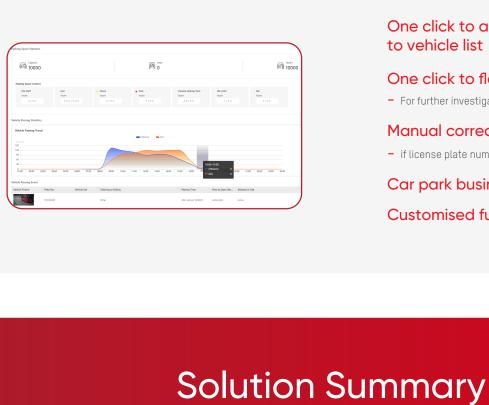
- Individually or in batch.

entrance/exit

to vehicle list

For further investigation.

For manual control









- Available parking space allocation for different

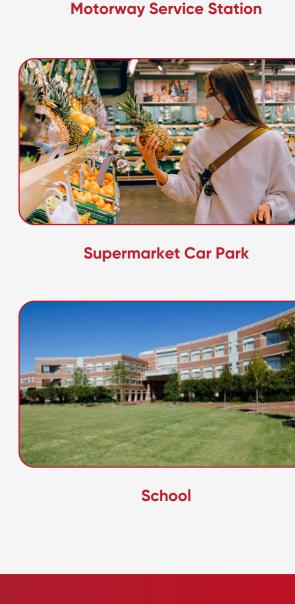
Office Park

Petrol Station

Solution 2: Vehicle entrance

Application Scenarios

Comparison





HikCentral Professional (Baseline Version) **OPTION 1: VMS License**

- HikCentral-P-ANPR-1Camera.

- HikCentral-P-EntranceExit-Module.

content which is displayed

- Entrance and exit authenticated management.

- ANPR and car park event/alarm management.

Video Intercom DS-KD8003-IME1/S

mounting bracket

IP65, 12 VDC or standard POE



- Modular door station Main unit, needs - 2MP HD Camera, Fisheye, IR Supplement - 1 Call Button, 2 lock relays, 4-ch alarm input

HIKVISION®