

#### DS-KD8003Y-IME2 Two wire main unit



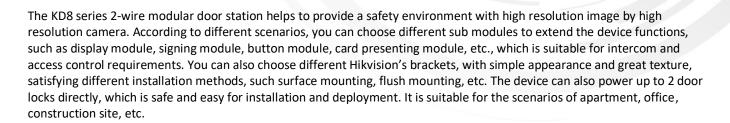












- 2-Wire main unit of modular door station
- 2MP fisheye camera with IR supplement
- One call Physical Button For easier calls
- Two-lock control
- IP65 protection level
- Convenient configuration via Web remotely
- Directly provide 12 V, 500 mA power output for one electronic lock without additional power supply



## Specifi cation

System para	meters					
Operation						
system	Embedded Linux operation system					
ROM	32 MB					
RAM	256 MB					
Processor	Embedded Processor					
Display para	Display parameters					
Screen size	/					
Operation method	/					
Туре	/					
Resolution	/					
Video paran	neters					
Lens	1					
Resolution	2 MP					
FOV	Horizontal: 146°, Vertical: 82°					
Wide dynamic range (WDR)	Support					
Suppleme nt light	IR light, up to 3 m					
Video compressi on standard	H.264					
Audio paran	neters					
Audio input	1 built-in omnidirectional microphone					
Audio compressi on standard	G.711 U, G.711 A					
Audio output	1 built-in loudspeaker					
Audio compressi on bitrate	64 Kbps					
Audio quality	Noise suppression and echo cancellation					
Volume adjustmen t	Adjustable					



Capacity						
User	2000					
capacity						
Face	NA					
capacity						
Fingerprint	/					
capacity Message						
capacity						
Linked						
indoor						
station	500					
capacity						
Sub door						
station	16					
capacity						
Network pa	Network parameters					
Network	NA					
protocol						
Wi-Fi						
Bluetooth						
3G/4G						
Device interfaces						
_						
Alarm input	4 (2 exit buttons and 2 door contacts by default)					
input Network						
input Network interface	NA					
input Network interface TAMPER	NA 1					
input Network interface TAMPER Exit button	NA  1 2 (2 for lock control)					
input  Network interface  TAMPER  Exit button  RS-485	NA  1 2 (2 for lock control) 1 (1 for Hikvision's sub module communication)					
input Network interface TAMPER Exit button RS-485 USB	NA  1 2 (2 for lock control) 1 (1 for Hikvision's sub module communication) NA					
input  Network interface  TAMPER Exit button RS-485 USB Wiegand	NA  1 2 (2 for lock control) 1 (1 for Hikvision's sub module communication) NA NA					
input Network interface TAMPER Exit button RS-485 USB Wiegand TF card	NA  1 2 (2 for lock control) 1 (1 for Hikvision's sub module communication) NA					
input Network interface TAMPER Exit button RS-485 USB Wiegand TF card Alarm output	NA  1 2 (2 for lock control) 1 (1 for Hikvision's sub module communication) NA NA					
input Network interface TAMPER Exit button RS-485 USB Wiegand TF card Alarm output Lock	NA  1 2 (2 for lock control) 1 (1 for Hikvision's sub module communication) NA NA NA NA NA					
input  Network interface  TAMPER  Exit button  RS-485  USB  Wiegand  TF card  Alarm output  Lock control	NA  1 2 (2 for lock control) 1 (1 for Hikvision's sub module communication) NA NA NA					
input  Network interface  TAMPER  Exit button  RS-485  USB  Wiegand  TF card  Alarm output  Lock control  Door	NA  1 2 (2 for lock control) 1 (1 for Hikvision's sub module communication) NA NA NA NA NA  NA  NA  NA  NA  NA  NA					
input  Network interface  TAMPER  Exit button  RS-485  USB  Wiegand  TF card  Alarm output  Lock control  Door contact	NA  1 2 (2 for lock control) 1 (1 for Hikvision's sub module communication) NA NA NA NA NA					
input  Network interface  TAMPER  Exit button  RS-485  USB  Wiegand  TF card  Alarm output  Lock control  Door contact input	NA  1 2 (2 for lock control) 1 (1 for Hikvision's sub module communication) NA NA NA NA NA  NA  NA  NA  NA  NA  NA					
input  Network interface  TAMPER  Exit button  RS-485  USB  Wiegand  TF card  Alarm output  Lock control  Door contact input  Two-Wire	NA  1 2 (2 for lock control) 1 (1 for Hikvision's sub module communication) NA NA NA NA NA 2 relays, Max. to 30 VDC, 2 A					
input  Network interface  TAMPER  Exit button  RS-485  USB  Wiegand  TF card  Alarm output  Lock control  Door contact input  Two-Wire IP	NA  1 2 (2 for lock control) 1 (1 for Hikvision's sub module communication) NA NA NA NA NA  NA  NA  NA  NA  NA  NA					
input  Network interface  TAMPER  Exit button  RS-485  USB  Wiegand  TF card  Alarm output  Lock control  Door contact input  Two-Wire IP interface	NA  1 2 (2 for lock control) 1 (1 for Hikvision's sub module communication) NA NA NA NA NA 2 relays, Max. to 30 VDC, 2 A					
input  Network interface  TAMPER  Exit button  RS-485  USB  Wiegand  TF card  Alarm output  Lock control  Door contact input  Two-Wire IP	NA  1 2 (2 for lock control) 1 (1 for Hikvision's sub module communication) NA NA NA NA NA 2 relays, Max. to 30 VDC, 2 A					



Installatio n	Surface mounting, flush mounting				
Indicator	/				
Weight	Net weight: 0.380 kg Gross weight: 0.541 kg				
Protective level	IP65				
Working temperatu re	-40° C to 60° C (-22° F to 140° F)				
Working humidity	10% to 90%				
Dimension (W × H × D)	100 mm × 98 mm × 42 mm				
Battery	/				
Power supply	Powered by KAD704Y or KAD706Y series distributor				
Applicatio n environme nt	Outdoor				
Power consumpti on	≤ 4 W				
Language	English, French, Portuguese, Brazilian Portuguese, Spanish, Russian, German, Italian, Polish, Turkish, Vietnamese, Arabic, Czech, Hungarian, Dutch, Romanian, Bulgarian, Ukrainian, Croatian, Serbian, Greek, Slovak				

#### Available Model

DS-KD8003Y-IME2

DS-KD8003Y-IME2/DS-KIS702Y套装专用

DS-KD8003Y-IME2/702Y套装专用/Europe BV

DS-KD8003Y-IME2/DS-KIS702Y套装专用/B&G

DS-KD8003Y-IME2/HI-SYSTEMS

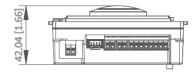
DS-KD8003Y-IME2/USA INC

DS-KD8003Y-IME2/USA

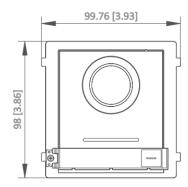
DS-KD8003Y-IME2/DS-KIS702Y套装专用/USA

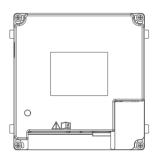


# Dimension









Unit:mm [inch]

SCALE 1:1




### Accessory

# Optional

Optional				
DS-KD-KK KD8 Series Pro	DS-KD-IN KD8 Series Pro	DS-KD-BK KD8 Series Pro	DS-KD-KP KD8 Series Pro	DS-KD-M KD8 Series Pro
Modular Door	Modular Door	Modular Door	Modular Door	Modular Door
Station	Station	Station	Station	Station
	<b>⋄</b> <b>↓</b>			
DS-KD-E	DS-KD-DIS	DS-KD-ACW1	DS-KD-ACW2	DS-KD-ACW3
KD8 Series Pro	KD8 Series Pro	2nd Video Intercom	2nd Video Intercom	2nd Video Intercom
Modular Door	Modular Door	Brackets	Brackets	Brackets
Station	Station			
	- Totals - Signature - Signatu			
DS-KD-INFO KD8 Series Pro	DS-KABD8003-RS1 Rain Shield of	DS-KABD8003-RS2 Rain Shield of	DS-KABD8003-RS3 Rain Shield of	DS-KD-ACF1/Plastic
				2nd Video Intercom
Modular Door	Module Door	Module Door	Module Door	Brackets
Station	Station	Station	Station	
DS-KD-ACF2/Plastic	DS-KD-ACF3/Plastic	DS-KD-TDM	DS-KD-TDE	
2nd Video Intercom	2nd Video Intercom	Touch Display	Touch Display	DS-KIS702Y-P
Brackets	Brackets	Module with M1	Module with EM	Two Wire IP Bundle
2.0.000	2.3.3.013	Card Reader	Card Reader	







Headquarters No.555 Qianmo Road, Binjiang District, Hangzhou 310051, China T +86-571-8807-5998 www.hikvision.com

Follow us on social media to get the latest product and solution information.





HikvisionHQ



HikvisionHQ



Hikvision\_Global



Hikvision Corporate Channel

