

DS-3E1510P-SI Smart Managed 8-Port Gigabit PoE Switch

Smart managed switches are developed by Hikvision, featuring easy management and maintenance. You can easily deploy, monitor and expand your security system anytime and anywhere with our software platforms. You can view the network topology, monitor the health of the network and receive device alarms in real time, which greatly reduces the cost of network operation and maintenance.

- 8 × gigabit PoE ports, and 2 × gigabit fiber optical ports.
- IEEE 802.3at/af standard for PoE ports.
- Network topology management, alarm push, network health monitor.
- 6 kV surge protection for PoE ports.
- AF/AT camera can reach up to 300 m in extend mode.
- PoE watchdog to auto detect and restart the cameras that do not respond.
- Various layer 2 management protocols such as STP/RSTP, VLAN, link aggregation, SNMP, QoS and so on.



•

Specification

General				
Shell	Metal material			
Net Weight	1.21 kg (2.67 lb)			
Gross Weight	1.3 kg (2.87 lb)			
Dimensions (W × H × D)	217.60 mm × 27.80 mm × 108.55 mm (8.57" × 1.09" × 4.27")			
Operating Temperature	0 °C to 40 °C (32 °F to 104 °F)			
Storage Temperature	-40 °C to 85 °C (-40 °F to 185 °F)			
Operating Humidity	5% to 95% (no condensation)			
Relative Humidity	5% to 95% (no condensation)			
Power Supply	48 V DC, 2.5 A			
Installation Mode	Desk-Mounted, Wall-Mounted			
Max. Power Consumption	120 W			
Power Consumption in Idle	7 W			
Surge Protection	6 kV			
Network Parameters				
Ports	8 × 10/100 Mbps PoE port,2 × Gigabit fiber optical port			
MAC Address Table	8 K			
Switching Capacity	20 Gbps			
Packet Forwarding Rate	14.88 Mpps			
Internal Cache	4.1 Mbits			
PoE Power Supply				
PoE Standard	IEEE 802.3af,IEEE 802.3at			
PoE Power Pin	End-span: 1/2(+), 3/6(-);			
PoE Port	PoE: Ports 1 to 8			
Max. Port Power	30 W			
PoE Power Budget	110 W			
Software Function				
Long Pango	Ports 1 to 8: up to 300 m.			
Long Range	Long range performance may vary depend on camera model or cable condition.			
	Ports 1 to 8: port isolation mode to improve network security.			
Port Isolation	Ports in an isolation group cannot communicate with each other, but they can			
	communicate with ports outside the isolation group.			
PoE Watchdog	Ports 1 to 8: auto detect and restart the cameras that do not respond.			
Link Aggregation	Link aggregation is used to aggregate multiple physical ports to form a logical port for			
	load balancing, bandwidth expansion, and port protection.			
	Support static link aggregation.			
	Support 8 aggregation groups.			
Loop Prevention	Loop prevention is used to prevent the switching network from forming loops, which			
	will seriously affect network communication. Disabled by default.			
	Support 802.1D STP.			



•

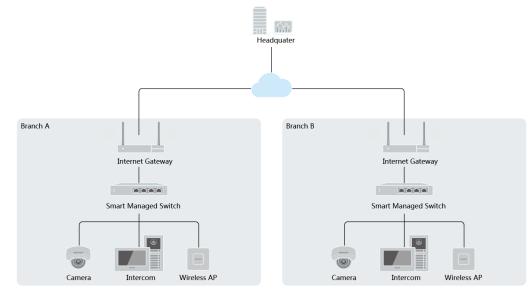
	VLAN is used for network scale planning and network health improvement.		
VLAN	Support 802.1Q.		
	Configurable VLAN ID from 1-4094.		
	Support Trunk, Access port mode.		
	Support Max. 4094 VLAN.		
QoS	QoS is used to allocate bandwidth to different services so as to provide end-to-end		
	service quality assurance.		
	Support port-based priority configuration.		
	Support SP, WRR priority schedule mode.		
НРР	Support one-click activation and remote management via Hik-Partner Pro. Functions		
	supported:		
	1. Display the port rate.		
	2. Display the port bandwidth utilization rate.		
	3. Display the PoE power usage.		
	4. Display topology information.		
	5. Display the alarm status.		
	6. Restart ports and devices.		
	7. Enable port long-rage mode.		
	8. Remotely upgrade the device.		
Sustam Maintananaa	Remote upgrade, default parameters recovery, logs viewing, basic network		
System Maintenance	parameters configuration, import and export configuration, time sync		
Port Rate-Limiting	Port rate-limiting is used for port bandwidth adjustment to prevent network		
	congestion.		
	Storm control is used to prevent switch ports from being blocked by broadcast or		
Storm Control	multicast storms in the LAN, which may affect network communication.		
Storm Control	Support port rate limiting based on broadcast, multicast, and unknown unicast		
	packets.		
Approval			
	FCC (47 CFR Part 15, Subpart B);		
	CE-EMC (EN 55032: 2015, EN IEC 61000-3-2: 2019, EN 61000-3-3: 2013+A1: 2019, EN		
EMC	50130-4: 2011 +A1: 2014, EN 55035: 2017);		
	IC (ICES-003: Issue 6);		
	RCM (ASNZS CISPR 32: 2015)		
Safety	UL (UL 60950-1);		
	CB (IEC 60950-1:2005, AMD1:2009, AMD2:2013, IEC 62368-1: 2014 (Second		
	Edition);		
	CE-LVD (EN 60950-1: 2006 + A11: 2009 +A1: 2010+A12: 2011+A2: 2013, EN 62368-1:		
	2014+A11: 2017)		
Chemistry	CE-RoHS (201165EU);		
	WEEE (201219EU);		
	Reach (Regulation (EC) No.19072006)		

• Available Model

DS-3E1510P-SI

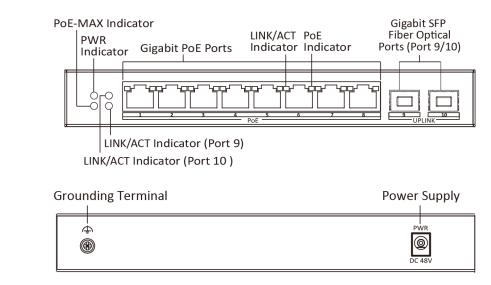


Typical Application



Physical Interface

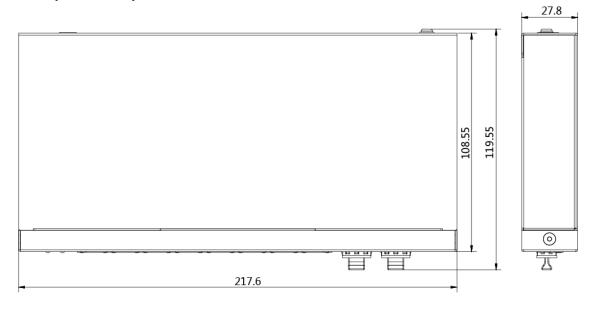
Front Panel



Rear Panel



• Dimension (Unit: mm)





Accessory

Optional

HK-SFP-1.25G-20-1550 SFP Module	HK-SFP-1.25G-20-1310 SFP Module	HK-SFP-1.25G-1310-DF- MM SFP Module	HK-SFP-1.25G-20-1310- DF SFP Module
			at 2 miles

Headquarters No.555 Qianmo Road, Binjiang District, Hangzhou 310051, China T +86-571-8807-5998 www.hikvision.com

Follow us on social media to get the latest product and solution information.



in Hikvision



HikvisionHQ



Hikvision Corporate Channel



© Hangzhou Hikvision Digital Technology Co., Ltd. Unless otherwise agreed, Hikvision makes no warranties, express or implied. We reserve the right to introduce modifications without notice.