

DS-3E1105P-EI 4 Port Fast Ethernet Smart PoE Switch



Smart managed switches are developed by Hikvision, featuring easy management and maintenance. You can easily deploy, monitor and expand your surveillance system anytime and anywhere with our software platforms. You can view the network topology, monitor the health of the network and receive device alarms in real time, which greatly reduces the cost of network operation and maintenance.

- 4 × 10/100 Mbps PoE port,1 × 10/100 Mbps RJ45 port
- 6 kV surge protection for PoE ports.
- Total PoE Power Budget 60 W
- Support 802.1Q VLAN
- Support PoE watchdog to detect and restart the cameras that do not respond
- Support STP/RSTP Loop prevention
- Support cable detection to locate failure
- Up to 300 m Long Range PoE Transmission



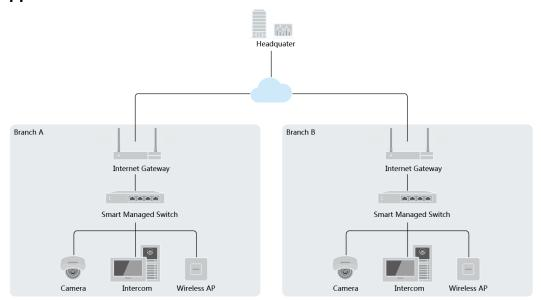
Specification

	Model	DS-3E1105P-EI
Network Parameters	Ports	4 × 10/100 Mbps PoE port,1 × 10/100 Mbps RJ45 port
	MAC Address Table	2 K
	Switching Capacity	10 Gbps
	Packet Forwarding Rate	7.44 Mpps
	Internal Cache	1 Mbits
PoE Power Supply	PoE Standard	IEEE 802.3af,IEEE 802.3at
	PoE Power Pin	End-span: 1/2(-), 3/6(+)
	PoE Port	PoE: Ports 1 to 4
	Max. Port Power	30 W
	PoE Power Budget	60 W
	Long Range	Ports 1 to 4: up to 300 m.
		Long range performance may vary depend on camera model or cable condition.
	VIP Port	Ports 1 to 2: data on VIP ports is preferentially forwarded when bandwidth
		resources are insufficient.
		Ports 1 to 4: port isolation mode to improve network security
	Port Isolation	Ports in an isolation group cannot communicate with each other, but they can
		communicate with ports outside the isolation group.
	PoE Watchdog	Ports 1 to 4: auto detect and restart the cameras that do not respond.
		Link aggregation is used to aggregate multiple physical ports to form a logical
	Link Aggregation	port for load balancing, bandwidth expansion, and port protection.
		Support static link aggregation.
		Support 1 aggregation groups.
	Loop Prevention	Loop prevention is used to prevent the switching network from forming loops,
		which will seriously affect network communication. Disabled by default.
Software Function		Support 802.1D STP.
		Suppport 802.1w RSTP.
	VLAN	VLAN is used for network scale planning and network health improvement.
		Support 802.1Q.
		Configurable VLAN ID from 1-4094.
		Support Trunk, Access port mode.
		Support Max. 32 VLAN.
	НРР	Support one-click activation and remote management via Hik-Partner Pro.
		Functions supported:
		1. Display the port rate.
		2. Display the port bandwidth utilization rate.
		3. Display the PoE power usage.
		4. Display the plane status
		5. Display the alarm status.
		6. Restart ports and devices.7. Enable port long-rage mode.
		8. Remotely upgrade the device.
	System Maintenance	Support device management via web.
		Support DHCP Client. Enabled by default for dynamic assignment of managemen



		IP addresses.
		Support Super IP, which is a fixed IP address (10.180.190.200) for direct access.
		Support management via Hik-Central Pro.
		Support remote management via Hik-Partner Pro.
		Support cable detection. Abnormal open circuits and short circuits as well as
		network cable length can be detected.
		Supports 802.1ab LLDP for peer device discovery.
		Support port mirroring for fault locating.
	Shell	Metal material
	Net Weight	0.26 kg (0.573 lb)
	Gross Weight	0.75 kg (1.65 lb)
	Dimensions (W × H × D)	121.1 mm × 27.6 mm × 83.1 mm (4.77" × 1.09" × 3.27")
	Operating Temperature	0 °C to 40 °C (32 °F to 104 °F)
	Storage Temperature	-40 °C to 85 °C (-40 °F to 185 °F)
General	Operating Humidity	5% to 95% (no condensation)
	Relative Humidity	5% to 95% (no condensation)
	Power Supply	54 V DC, 1.2 A
	Installation Mode	Desk-Mounted,Wall-Mounted
	Max. Power Consumption	65 W
	Power Consumption in Idle	0.9 W
	Surge Protection	6 kV
Approval	EMC	CE-EMC (EN 55032: 2015+A11: 2020, EN IEC 61000-3-2: 2019, EN 61000-3-3:
		2013+A1: 2019, EN 50130-4: 2011+A1: 2014, EN 55035: 2017+A11: 2020)
	Safety	CB (AMD1:2009, AMD2:2013, IEC 62368-1: 2014 (Second Edition), CE-LVD (EN
		62368-1: 2014+A11: 2017)
	Chemistry	CE-RoHS (2011/65/EU), WEEE (2012/19/EU), Reach (Regulation (EC) No.1907/2006)

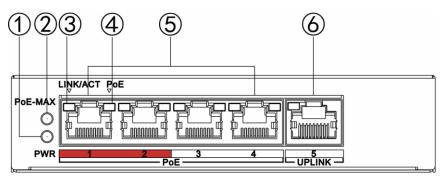
Typical Application



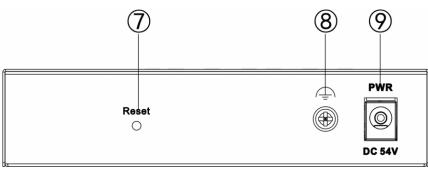


Physical Interface

Front Panel



Rear Panel




No.	Indicator/Port	Description
1	PWR Indicator	Solid on: The switch is powered on normally.
		 Unlit: No power supply is connected or power supply is abnormal.
2	PoE-MAX Indicator	 Solid on/Flashing: The output power of the switch is about to reach or has reached the upper limit. The power supply may be abnormal if more devices are connected. Unlit: The switch does not supply power to a powered device (PD), or supplies power to a PD normally and its output power does not reach the upper limit. (About 5 seconds after the
		output power of the switch returns to normal, the PoE-MAX indicator will be unlit.)
3	LINK/ACT Indicator	Solid on: The port is connected.Flashing: The port is transmitting data.
		Unlit: The port is disconnected or connection is abnormal.
4	PoE Indicator	Solid on: The switch supplies power to a PD normally.
		 Unlit: The switch is disconnected from a PD or power supply is abnormal.
(5)	10/100 Mbps PoE RJ45 Port	Used for connection to a PD via a network cable.
6	10/100 Mbps RJ45 Port	Used for connection to another device via a network cable.
7	Reset Button	Used for restoring all the configurations of the switch to the default settings.
8	Grounding Terminal	Used for connection to the grounding cable to protect the switch from lightning.
9	Power Supply	Use the attached power cord and power adapter to connect the switch to a socket.

Available Model

DS-3E1105P-EI DS-3E1105P-EI/USA DS-3E1105P-EI V2



Dimension



Headquarters
No.555 Qianmo Road, Binjiang District,
Hangzhou 310051, China
T +86-571-8807-5998
www.hikvision.com

Follow us on social media to get the latest product and solution information.





HikvisionHQ



HikvisionHQ





