

DS-3E0318P-E/M(C) 100 Mbps PoE Switch



DS-3E0318P-E/M(C) switches are layer 2 100 Mbps PoE switches, providing PoE power supply technology and Gigabit network design on the basis of network access to ensure stable data upload. The switches support long range, port isolation, and PoE watchdog functions.

Intelligent PoE Management

When the power supply exceeds the limit, PoE ports intelligently manage the power supply, which extends the switch lifetime.

- Up to 300 m Long Range PoE Transmission
 The distance between IPCs and switch can reach maximum 300 meters.
- 4/8-Core Adaptive Power Supply with Less Power Loss
 8-core power supply reduces the power loss on cables.
- 6 kV Surge Protection to Improve Reliability in Harsh Environment
 - The built-in surge protection device protects the switch from the sudden lightning surge in harsh environment.
- Design for Video Transmission

VIP port ensures important data transmission when network congestion occurs.



.

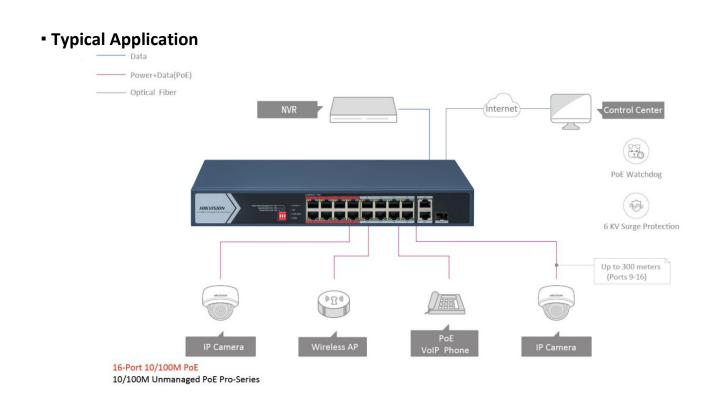
Specification

	Model	DS-3E0318P-E/M(C)
General	Shell	Metal material
	Net Weight	1.80 kg (4.00 lb)
	Gross Weight	2.58 kg (5.69 lb)
	Dimensions (W × H × D)	335.0 mm × 44.5 mm × 175.8 mm (13.19" × 1.75" × 6.92")
	Operating Temperature	0 °C to 45 °C (32 °F to 113 °F)
	Storage Temperature	–40 °C to 85 °C (–40 °F to 185 °F)
	Operating Humidity	5% to 95% (no condensation)
	Relative Humidity	5% to 95% (no condensation)
	Power Supply	100~240 V AC, 50/60 Hz, Max. 2.5 A
	Max. Power Consumption	150 W
	Power Consumption in Idle	20 W
	Installation Mode	Desk-Mounted, Wall-Mounted
	Surge Protection	6 kV
Network Parameters	Ports	16 × 10/100 Mbps PoE port,1× Gigabit RJ45 port,1 × Gigabit combo
	MAC Address Table	8 K
	Switching Capacity	7.2 Gbps
	Packet Forwarding Rate	5.36 Mpps
	Internal Cache	4 Mbits
PoE Power Supply	PoE Standard	IEEE 802.3af;IEEE 802.3at
	PoE Power Pin	8-pin power: 1/2(-), 3/6(+), 4/5(+), 7/8(-)
	PoE Port	PoE: Ports 1 to 16
	Max. Port Power	30 W
	PoE Power Budget	130 W
Dialing Function	Long Range	Ports 9 to 16: up to 300 m.
		Long range performance may vary depend on camera model or cable condition.
Approval	EMC	FCC (47 CFR Part 15, Subpart B),CE-EMC (EN 55032: 2015+A11: 2020, EN IEC
		61000-3-2: 2019, EN 61000-3-3: 2013+A1: 2019, EN 50130-4: 2011+A1: 2014, EN
		55035: 2017+A11: 2020),IC (ICES-003: Issue 7:2020),RCM (AS/NZS CISPR 32:
		2015)
	Safety	UL (UL 60950-1),CB (AMD1:2009, AMD2:2013, IEC 62368-1: 2014 (Second
		Edition), CE-LVD (EN 62368-1: 2014+A11: 2017)
	Chemistry	CE-RoHS (201165EU);
		WEEE (201219EU);
		Reach (Regulation (EC) No.19072006)

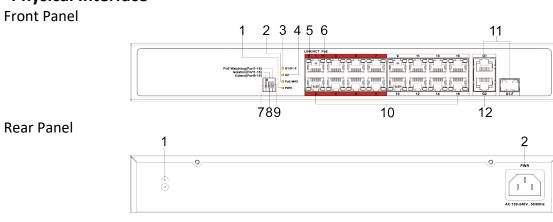
Available Model

DS-3E0318P-E/M(C)



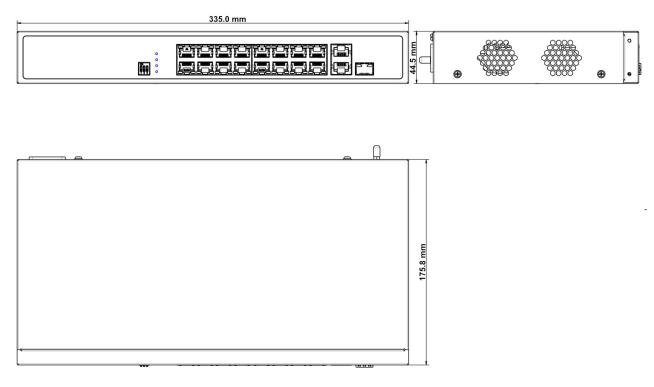


Physical Interface





Dimension





No.555 Qianmo Road, Binjiang District, Hangzhou 310051, China T +86-571-8807-5998 www.hikvision.com

Follow us on social media to get the latest product and solution information.





HikvisionHQ



Hikvision Corporate Channel

(O) hikvisionhq

© Hangzhou Hikvision Digital Technology Co., Ltd. Unless otherwise agreed, Hikvision makes no warranties, express or implied. We reserve the right to introduce modifications without notice.