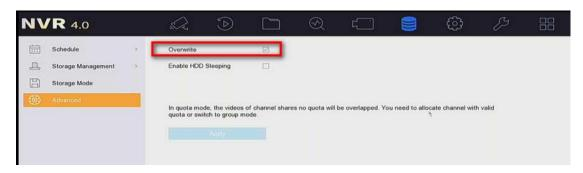
How to set Video Loss, Hdd Overwrite

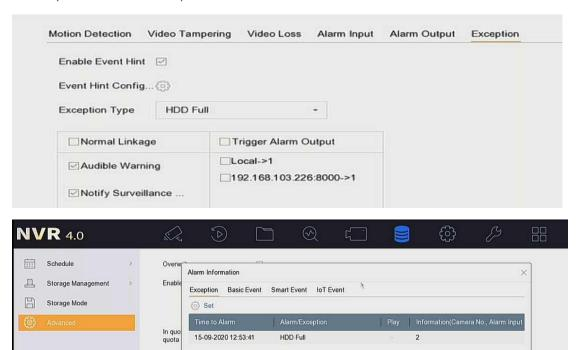
Config in the Local Menu.

Go to Storage - Advanced - Select Overwrite



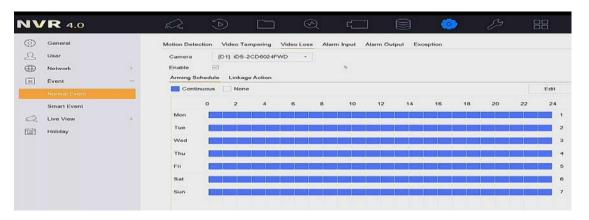
If overwrite not enabled we will receive HDD full alarm.

Go to System – Event – Exception.

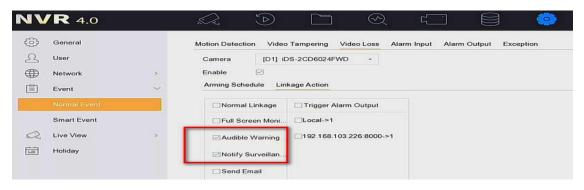


Video Loss

Enable Video Loss Enable - Select



Enable the Linkage



Hdd error – Go to System – Event – Exception.

