

Title:	How to Record in TF Card with HIKVISION IPC	Version:	v1.0	Date:	11/29/2018
Product:	Cameras			Page:	1 of 3

Preparation

TF Card

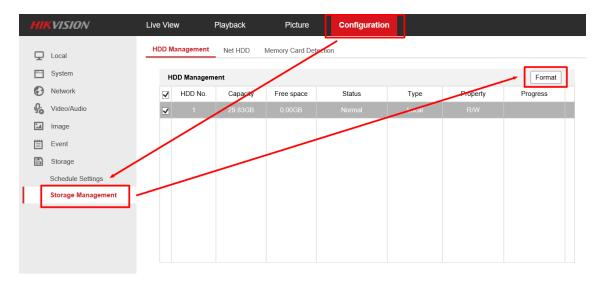
How to Record in TF Card with HIKVISION IPC

1. Install TF card

1) Before you install the TF card, please power off

2. Format TF card

1) After you install the TF card and power on, please go to Configuration-Storage-Storage Management and format the TF card first.

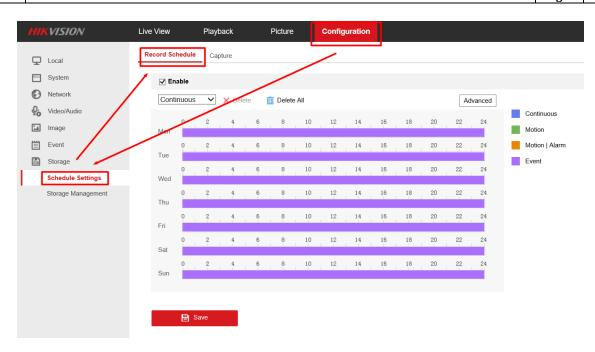


3. Set up the schedule

1) After formatting, you can see the status of the TF card is normal R/W, you can go to Record Schedule to set up the schedule.

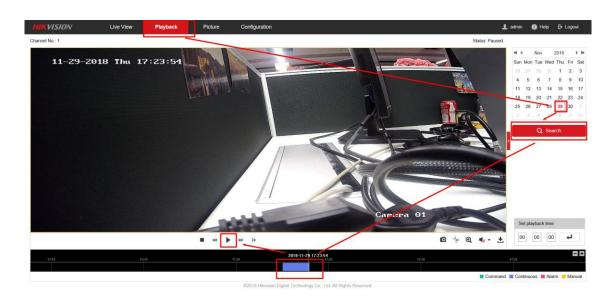


Title:	How to Record in TF Card with HIKVISION IPC	Version:	v1.0	Date:	11/29/2018
Product:	Cameras			Page:	2 of 3



4. View Videos

1) Then you can go to Playback interface of the IPC, select the date and click Search. There will be a recording file in the time bar, click , then you can view videos.





Title:	How to Record in TF Card with HIKVISION IPC	Version:	v1.0	Date:	11/29/2018
Product:	Cameras			Page:	3 of 3

First Choice for Security Professionals HIKVISION Technical Support