HIKVISION

How to configure 26 controller in HCAC for platform fire alarm linkage

Title:	How to configure 26 controller in HCAC for platform fire alarm linkage	Version:	v1.0	Date:	06/13/2023
Product:	Non-video product		Page:		

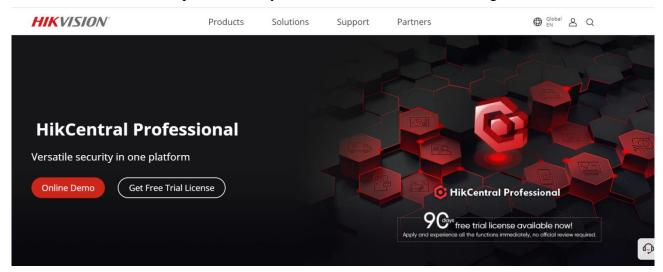
Preparation

Туре	Model	Version
Software	HikCentral Access Control	V2.0.1
Controller	DS-K2604T	V1.1.0

How to configure 26 controller in HCAC

for platform fire alarm linkage

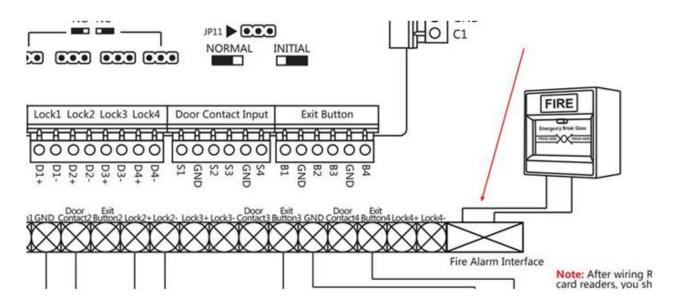
Introduction: If you want to 26 series controller trigger the fire alarm interface after linking other access control devices to open the door, you can follow this article to configure.

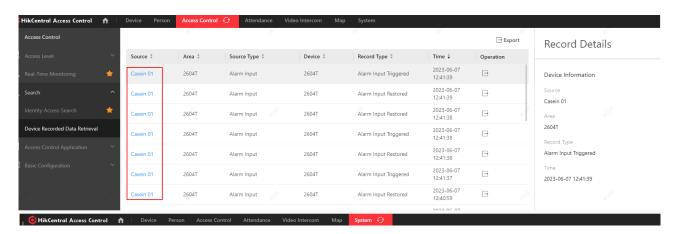


—. Check the equipment arming status

(1)As the platform is linked to multiple controllers to open the door, it is necessary to check whether the current trigger controller is armed by the HCAC platform, and if the trigger fire interface has the following trigger event, then the event can be configured as the source of the linked event.

Title:	How to configure 26 controller in HCAC for platform fire alarm linkage	Version:	v1.0	Date:	06/13/2023
Product:	Non-video product		Page:		

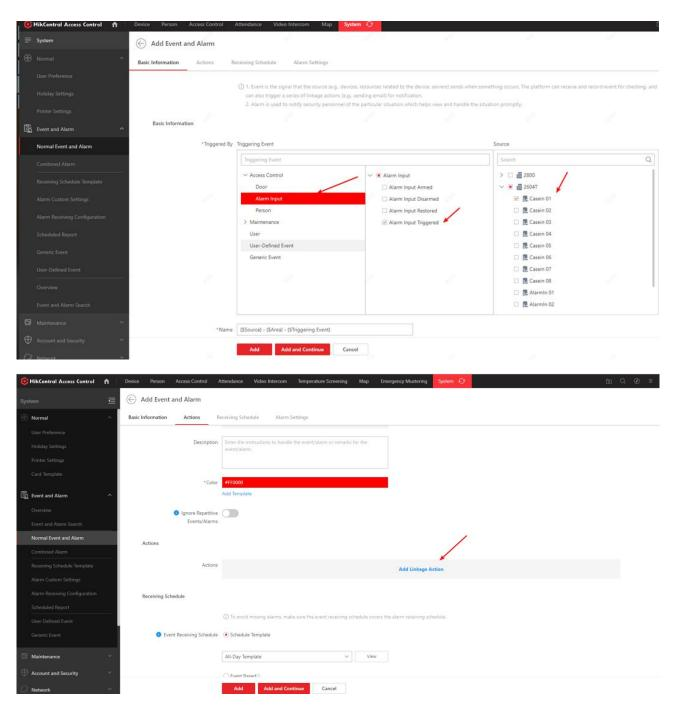




二、Configuration linkage

(1) Click normal event and alarm under the system menu, add a new linkage configuration.

Title:	How to configure 26 controller in HCAC for platform	Version:	v1.0	Date:	06/13/2023
	fire alarm linkage				
Product:	Non-video product		Page:		



(2) If the linkage event is successfully configured, it will show a configured linkage event.

Title:	How to configure 26 controller in HCAC for platform	Version:	v1.0	Date:	06/13/2023
	fire alarm linkage				
Product:	Non-video product		Page:		

